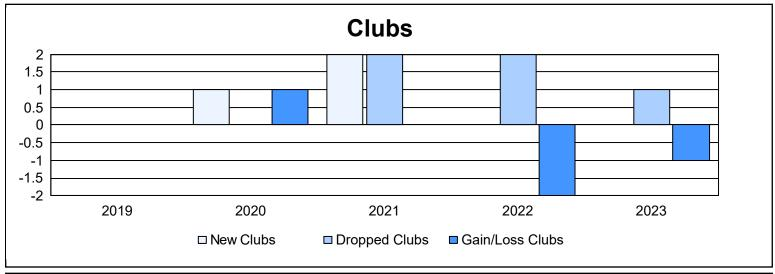
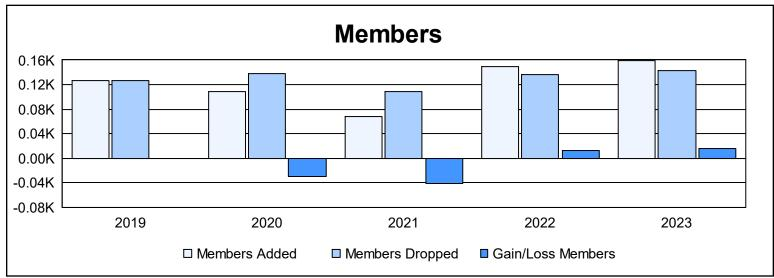
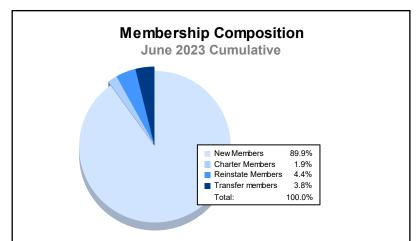
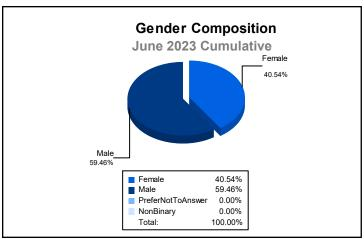
District A 12 As of June 2023 Cumulative

Year	New Clubs	Dropped Clubs	Gain/ Loss Clubs	New Members	Charter Members	Reinstate Members	Transfer Members	Total Member Added	Total Members Dropped	Gain/ Loss Members
2018-2019	0	0	0	112	0	7	7	126	126	0
2019-2020	1	0	1	60	35	3	10	108	138	-30
2020-2021	2	2	0	44	15	4	5	68	109	-41
2021-2022	0	2	-2	131	3	6	10	150	137	13
2022-2023	0	1	-1	143	3	7	6	159	143	16
Average	1	1	0	98	11	5	8	122	131	-8









MBR0065 Page 2 of 2 1/12/2024 9:42:52AM